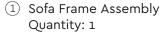


MARKOE SOFA

ASSEMBLY INSTRUCTIONS

COMPONENTS





2 Center Support Leg Quantity: 1



HARDWARE

Short Bolts Quantity: 4



Washers Quantity: 4



Allen Wrench Quantity: 1

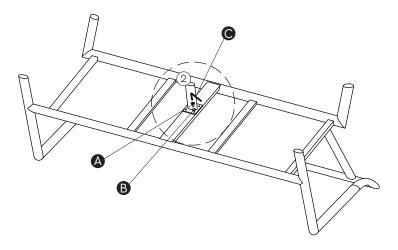




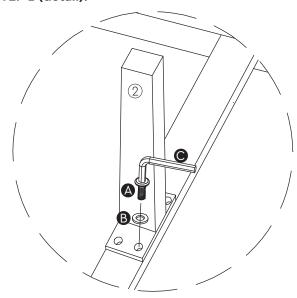
INSTRUCTIONS

STEP 1:

Attach center support leg ② to assembly with 4 washers ② and short bolts ③. Tighten all bolts on base assembly.



STEP 1 (detail):



STEP 2:Carefully turn assembled sofa in an upright position.

